



Washers

We care about what really matters





- Intuitive and fully programmable 7" Touch screen microprocessor.
- USB connection. Free software for programming, Telemetry, data analysis...
- FagorKonnect standard. Easy and free connection to the IoT.
- On-screen videos: announcements, instructions (very useful for self-service).
- 37 languages.
- Ready for Wet Cleaning.
- 8 standard dosing signals + 6 optional extra dosing signals.



Free standard remote communication

- Remote technical support

Machine monitoring, error reporting, management, telemetry and statistics.

Remote desktop and data retrieval for after-sales service, software, etc...

- Laundry management:

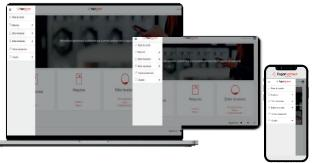
OPL and self-service: The IoT solution allows you to manage your laundry (create customer discount programmes, view statistics, telemetry and monitor the business).

Introducing Kare, the new generation of Fagor Professional laundry equipment. A complete and advanced series of machines designed to offer you the best solution, the one that takes care of what matters most: you and the world around you. Because Kare is conceived and designed to protect





TOUCH II evolves with FAGOR Konnect: Full re-mote control to ensure traceability, easy main-tenance and business management features.





Technological innovations for a sustainable machine ⊘ Water 🚫 Energy

One of our objectives, we don't allow ourselves to waste it. Energy optimisation is key in That's why we offer washers a laundry. With this in mind, with optimised design and our machines have been programming with a unique accessory, the KRS (water recovery tank).

✓ Chemicals

We design our washers with features that



We apply the latest




High G-force: the most efficient spinning

Fagor Professional washers have the highest G-force on the market. This has a number of advantages, water retention in the garments and reduced drying times. In conclusion, operating costs are reduced and energy is saved.











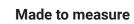
- The largest door diameters on the market. Useful for loading and unloading laundry, especially in large-capacity washers.
- Easy to open and close the door
- Plinths for 25, 30, 40, 50,65,80 nd 100 Lb. models. For levelling loading height (door base at 33 in).



MADE TO MEASURE- WNew possibility to customise the
machines from theTHusefactory with available options, such as
reversible door.- P- INDUSTRIAL OPL <> SELF-SERVICEAllThe same model can be easily
transformed by means- Wof a coin/token kit.- ELECTRIC <> HOT WATERElectric model easily converted to hot
water.- DRAIN VALVE <> PUMPStandard model easily convertible.Easy access and service.

- WET CLEANING
- The washers are fully configured to
- use WET CLEANING programmes.
- PLINTH FOR MOPS
- MULTI-VOLTAGE
- All washers are 50-60 Hz.
- WATER RECIRCULATION

Recirculation of wash water (optional).



The Kare generation offers the possibility of personalising the machines according to the specific needs of each client. Choose from the options available and we will deliver the machines to you with these options ready installed and tested in the factory.





Kare Maintenance

The design, simple and robust, has been focused on the correct positioning of each component, and on the lowest possible maintenance. It has been optimised down to the finest detail related to access, including the hinge-opening front panel which provides easy access to the control panel.

- Hinged panel
- Easy, ergonomic access to the panel.
- Equivalent parts Many key parts are the same for all models (contactors, electronic parts, motor...).
- Easy access to components for serviceability
- Technical menu: Telemetry, error diagnosis, monitoring of the machines, software updates...



"FWH" Range High spin speed

G-force 500 / 450

-Soft mounted washers, free standing

- -- 7" Touch Plus TP2 control
- FagorKonnect / Standard IOT connectivity.
- Energy savings in the drying process due to high water extraction (final residual moisture of 45%)
- Full Stainless Steel exterior (135 to 275 Lb.)





"LAP" Range Compact Series





-Soft mounted washers.

- -- 4.3" Touch Plus TP2 control
- FagorKonnect / Standard IOT connectivity.
- Full Syainless Steel panels
- Short Washing Cyucles

-Hard mounted washers.

200 / 150

G-force

 \bigcirc

-- 7" Touch Plus TP2 control

"FWS" Range Normal spin speed

- FagorKonnect / Standard IOT connectivity.
- Savings by to high extraction of water (65% residual Humidity)
- Stainless Steel front & top panels





High Spin | G-force 500 - 450 Small and medium capacity

TYPE OF CONTROL		CAPACITY							
I TPE OF CONTROL	HEATING	25 Lb.	30 Lb.	40 Lb.	50 Lb.	65 Lb.	80 Lb.	100 Lb.	
Touch Plus Control (TP2)	Electric, hot water and steam	FHW 25-TP2	FHW 30-TP2	FHW 40-TP2	FHW 50-TP2	FHW 65-TP2	FHW 80C TP2	FHW 100C TP2	
Touch Plus Control (TP2) Self-service	Electrical and hot water	FHW 25-TP2	FHW 30-TP2	FHW 40-TP2	FHW 50- TP2	FHW 65-TP2	FHW 80C TP2	FHW 100C TP2	

High Spin | G-force 450) Large capacity

TYPE OF CONTROL	HEATING	CAPACITY						
		135 Lb.	180 Lb.	230 Lb.	275 Lb.			
Touch Plus Control (TP2)	Electrical*, hot water and steam	FWH 135C TP2	FWH-180C TP2	FWH 230C TP2	FWH 275C TP2			

*There is no electrical heating in FWH-230C and FWH-275C models

Low Spin | G-force 200

TYPE OF CONTROL	HEATING	CAPACITY								
		25 Lb.	30 Lb	40 Lb.	50 Lb.	65 Lb.	80 Lb.	100 Lb.	135 Lb.	180 Lb.
Touch Plus Control (TP2)	Electric, hot water and steam	FWS 25-TP2 F	WS 30-TP2	FWS 40-TP2	FWS 50-TP2	FWS 65-TP2	FWS 80C TP2	FWS 100C TP2	FWS 135C TP2	FWS 180C TP2
Touch Plus Control (TP2) Self-service	Electrical and hot water	FWS 25-TP2 F	WS 30-TP2	FES 40-TP2	FWS 50-TP2	FWS 65-TP2	FWS 80C TP2	FWS 100C TP2	FWS 135C TP2	FWS 180C TP2

High Spin | G-force 450) Compact Series

TYPE OF CONTROL	HEATING	CAPACITY						
		20 lb.	20 Lb.	25 Lb.	25 Lb.			
Touch Plus Control (TP2)	Electrical*, hot water and steam	LAP-0820 TP2 V	LAP-0820 TP2 P	LAP-1025 TP2 V	LAP-1025 TP2 P			

ONNERAGROUP





13105 NW 47th Ave, Opa-locka, FL 33054 Tel. +1 (305) 779-0170 info@fagorcommercial.com

